MINIMUM DISCLOSURE DOCUMENT & GENERAL INVESTOR REPORT

HIGH STREET WEALTH WARRIORS FUND - CLASS A

A SUB-FUND OF PRESCIENT GLOBAL FUNDS ICAV AS OF 31 MARCH 2024 - ISSUED 10 APRIL 2024



FUND OBJECTIVE

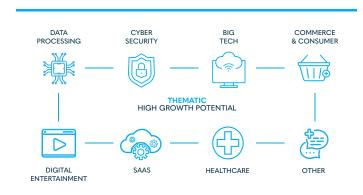
The Fund aims to provide long-term capital growth using a global top-down thematic approach. Investments are identified based on their ability to advance technological innovation and change consumer behaviour.

INVESTOR SUITABILITY

The Fund is suitable for retail and institutional investors seeking higher long-term returns while being able to endure periods of elevated volatility. It is not suitable for investors seeking capital preservation or those with a short timeframe. An investment horizon of 5+ years is recommended.







ANNUALISED RETURNS (NET OF FEES)		
	HIGH STREET	BENCHMARK
Since inception (CAGR)	11.10%	10.88%
5 years	16.21%	18.85%
3 years	-2.25%	6.96%
1 year	58.43%	23.22%
Highest rolling 1-year return	73.82%	54.60%
Lowest rolling 1-year return	-48.70%	-20.66%

TOP 10 HOLDINGS

(

Advanced Micro Devices	Meta Platforms
Alphabet	Microsoft
Amazon	NVIDIA
ASML	Palo Alto
CrowdStrike	Zscaler

ILLUSTRATIVE PERFORMANCE (NET OF FEES)*

ASSET ALLOCATION



Fund ISIN

IE00BD1K6M34

Bloomberg Ticker HSWWFDA ID

Regulator Central Bank of Ireland

Custodian The Northern Trust Company Units Issued

Unit Price (USD Cents) 1.68

TER 1.6%

2022

Benchmark

2023

2024

Minimum Investment None

Redemption Frequency Daily

Annual Income Distribution None

Recommended Time Horizon 5+ years

*The investment performance is for illustrative purposes only. The investment performance is calculated by taking the actual initial fees and all ongoing fees into account for the amount shown and income is reinvested on the reinvestment date.

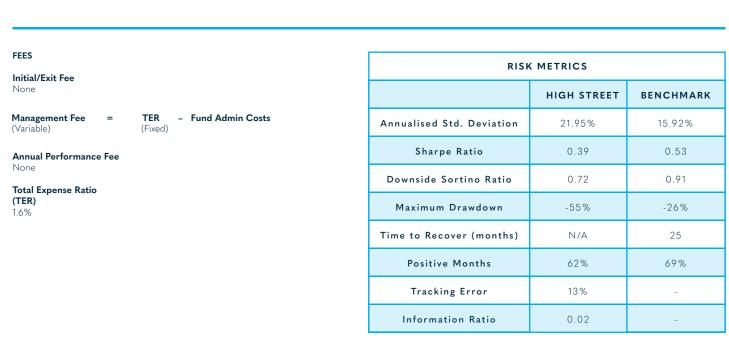


Prescient

MINIMUM DISCLOSURE DOCUMENT & GENERAL INVESTOR REPORT

HIGH STREET WEALTH WARRIORS FUND - CLASS

A SUB-FUND OF PRESCIENT GLOBAL FUNDS ICAV AS OF 31 MARCH 2024 - ISSUED 10 APRIL 2024



FUND COMMENTARY

After many months of skewed returns, market breadth strengthened in March with all 11 sectors finishing in the green. Investors largely overlooked further hawkish signalling from the Federal Reserve, as Chair Jerome Powell acknowledged the possibility of a 'soft landing' but stressed the need for more evidence before speculating on the pace of future rate cuts.

The Fund returned -1.18% in March relative to a benchmark return of 3.14%, its first period of underperformance in half a year. This downturn can largely be attributed to weakness in Cyber Security and Software-as-a-Service, which negated further strength from Big Tech. Despite this, the Fund's performance in Q1 was still notable, returning 14.3% relative to the benchmark's 8.2%. No new positions were added during the quarter, but after sustained share price growth Nvidia and ASML were trimmed to comply with regulatory limits. Some key highlights for the Fund's holdings in March are listed below:

- Alphabet made headlines after they had to apologise for content generated by their Gemini Al chatbot. Bizarre, inaccurate, and offensive images were the result of an overfitting of guardrails intended to compensate for bias the in model's training data. While the company's response was swift, this episode painfully demonstrated the difficulties in applying this groundbreaking technology.
- Despite beating earnings estimates and announcing a \$25 billion share buyback, Adobe's stock fell nearly 14% due to a conservative revenue forecast for the next quarter. However, analysts remain optimistic about Adobe's longer-term AI potential, particularly through its generative AI tool, Firefly.
- HelloFresh plunged 45% after warning that earnings would fall below expectations. The German meal-kit company has struggled to
 increase customers in their core business as they pivot to the higher growth ready-to-eat market. Although we believe the market
 reaction to be overdone, we continue to monitor this name closely.
- Nvidia rose 14% in the month as it revealed the Blackwell B200 GPU, "the world's most powerful chip" for AI. Offering 30x the performance for large language model workloads over their market-leading H100 chip, Nvidia claims it can do this while reducing "cost and energy consumption by up to 25x". The world's leading chip designer continues to benefit from strong demand for its accelerated computing hardware.

Looking ahead to the second quarter, analysts are expecting modest EPS growth of 3.4% for Q1, which would be the 4th consecutive quarter of earnings gains. Alongside this, the pace of interest hikes will likely remain another key focus point for market participants. At the beginning of the year markets had been pricing in roughly seven rate cuts for 2024, yet after just three months this has been quickly slashed to three. Strong economic growth and a robust labour market have given the Federal Reserve a longer runway to make sure inflation stays in check, increasing the possibility that cuts may only take place next year.



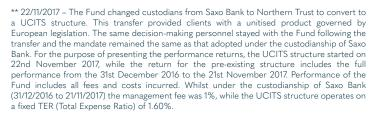


HIGH STREET

НS

Prescient

A SUB-FUND OF PRESCIENT GLOBAL FUNDS ICAV AS OF 31 MARCH 2024 - ISSUED 10 APRIL 2024



From 15 September 2022, the iShares MSCI World ETF was replaced by the MSCI ACWI Net Total Return Index as the performance comparator / benchmark shown in the illustrative performance chart. The MSCI ACWI Net Total Return Index has been determined to be the most appropriate and representative benchmark for the Fund's investment policy.

Fund performance includes all fees and costs incurred. Benchmark performance is shown without any fees. Benchmark performance includes dividends, assumed to be reinvested. Past performance is not indicative of future performance. The Fund has adhered to its policy objective.

REGULATORY STATEMENT

High Street Wealth Warriors is a sub-fund of the Prescient Global Funds ICAV, an open-ended umbrella type investment company, with segregated liability between its sub-funds, authorised by the Central Bank of Ireland, as an undertaking for collective investment in transferable securities under the European Community (UCITS) Regulation, 2011 as amended (the Regulations). It is managed by Prescient Fund Services (Ireland) Limited which is authorised by the Central Bank of Ireland as a UCITS IV Management Company. The Prescient Global Funds ICAV full prospectus and the Fund's KIID are available free of charge from the Manager or by visiting www.prescient.ie.

Collective Investment Schemes in Securities (CIS) should be considered as medium to long-term investments. The value may go up as well as down and past performance is not necessarily a guide to future performance. CISs are traded at the ruling price and can engage in scrip lending and borrowing. The collective investment scheme may borrow up to 10% of the market value of the portfolio to bridge insufficient liquidity. A schedule of fees, charges and maximum commissions is available on request from the Manager. There is no guarantee in respect of capital or returns in a portfolio. A CIS may be closed to new investors in order for it to be managed more efficiently in accordance with its mandate. CIS prices are calculated on a net asset basis, which is the total value of all the assets in the portfolio including any income accruals and less any permissible deductions (brokerage, STT, VAT, auditor's fees, bank charges, trustee and custodian fees and the annual management fee) from the portfolio divided by the number of participatory interests (units) in issue. Forward pricing is used.

The Fund's Total Expense Ratio (TER) reflects the percentage of the average Net Asset Value (NAV) of the portfolio that was incurred as charges, levies and fees related to the management of the portfolio. A higher TER does not necessarily imply a poor return, nor does a low TER imply a good return. The current TER cannot be regarded as an indication of future TERs. During the phase in period TERs do not include information gathered over a full year. Transaction Costs (TC) is the percentage of the value of the Fund incurred as costs relating to the buying and selling of the Fund's underlying assets. Transaction costs are a necessary cost in administering the Fund and impacts Fund returns. It should not be considered in isolation as full legal responsibility for any third-party-named portfolio. Where foreign securities are included in a portfolio there may be optential constraints on liquidity and the repatriation of funds, macroeconomic risks, political risks, foreign exchange risks, stat there are no guarantees.

Please note that all documents, notifications of deposit, investment, redemption and switch applications must be received by Prescient by or before 13:00 (SA) to be transacted at the net asset value price for that day. Where all required documentation is not received before the stated cut off time Prescient shall not be obliged to transact at the NAV price as agreed to. Money market funds are priced at 1pm; all other funds are priced at either 3pm or 5pm depending on the nature of the fund. Prices are published daily and are available on the Prescient website.

Performance has been calculated using net NAV to NAV numbers with income reinvested. The performance for each period shown reflects the return for investors who have been fully invested for that period. Individual investor performance may differ as a result of initial fees, the actual investment date, the date of reinvestments and dividend withholding tax. Full performance calculations are available from the Manager on request. For any additional information such as Fund prices, brochures and application forms please go to www.hsam.co.za.

Annualised performance shows longer term performance rescaled to a 1-year period, which shows the average return per year over the period. Actual annual figures are available to the investor on request. The highest and lowest returns for any 1 year over the period since inception have been shown. The net asset value represents the assets of a Fund less its liabilities.

REPRESENTATIVE OFFICE PRESCIENT MANAGEMENT COMPANY (RF) (PTY) LTD		
REGISTRATION NUMBER	2002/022560/07	
PHYSICAL ADDRESS	Prescient House, Westlake Business Park, Otto Close, Westlake, 7945	
TELEPHONE NUMBER	+27 800 111 899	
EMAIL ADDRESS	info@prescient.co.za	
WEBSITE	www.prescient.co.za	
The Management Company and Trustee are registered and approved under the Collective Investment		

The Management Company and Trustee are registered and approved under the Collective Investment Schemes Control Act (No.45 of 2002). Prescient is a member of the Association for Savings and Investments SA.

TRUSTEE / DEPOSITARY

INVESTMENT MANAGER

NORTHERN TRUST FIDUCIARY SERVICES (IRE.) LTD

REGISTRATION NUMBER	161386
PHYSICAL ADDRESS	Georges Court, 54-62 Townsend Street, Dublin D02 R156, Ireland
TELEPHONE NUMBER	+353 1 542 2000
EMAIL ADDRESS	pc72@ntrs.com
WEBSITE	www.northerntrust.com
VVEDOILE	www.nortnerntrust.com

HIGH STREET ASSET MANAGEMENT (PTY) LTD

REGISTRATION NUMBER	2013/124971/07	
PHYSICAL ADDRESS	The Offices of Hyde Park (Block B), 1 Strouthos Place, Hyde Park, 2196	
POSTAL ADDRESS	PO Box 523041, Saxonwold, 2132	
TELEPHONE NUMBER	+27 (0)11 325 4006	
EMAIL ADDRESS	jo-ann@hsam.co.za	
WEBSITE	www.hsam.co.za	
High Street Asset Management (Pty) Ltd, registration number 2013/124971/07, is a Financial Services Provider		

High Street Asset Management (Hy) Ltd, registration number 2013/1249/1/07, is a Hnancial Services Provider (FSP 45210) under the Financial Advisory and Intermediary Services Act (No.37 of 2002), is authorized to act in the capacity as investment manager. This information is not advice, as defined in the Financial Advisory and Intermediary Services Act (No.37 of 2002). Please be advised that there may be representatives acting under supervision.

WHY IS THIS FUND IN CATEGORY 6?

The Fund is rated as 6 due to exposure to high-growth shares and stocks, and the nature of its investments. The price of shares and the income from them may fall as well as rise and investors may not get back the amount they have invested. The Fund may invest in securities which may be difficult or impossible to sell at the time and the price that the seller would like which could have a negative effect on the Fund's management or performance. It may be difficult for the Fund in extreme market conditions to redeem its shares from a CIS or ETF at short notice without suffering a loss.

Investing in a CIS or ETF may lead to payment by the Fund of additional fees and expenses in relation to the CIS or ETF. The Fund may use FDIs for efficient portfolio management and hedging purposes. It may be that the use of FDIs causes losses to the Fund. As the investments of the Fund are in various currencies and the Fund is denominated in US Dollars your shares may be subject to currency risk.

WHAT DO THESE NUMBERS MEAN?

They rate how a fund might behave and how much risk there is to your capital. A Category 1 fund is not a risk-free investment - the risk of losing your money is small, but the chance of making gains is also limited. With a Category 7 fund, the risk of losing your money is high but there is also a chance of making higher gains. The seven-category scale is complex (for example, 2 is not twice as risky as 1). A Category 6 fund is labelled aggressive, as it may result in significant periods of capital volatility. However, due to the nature of growth equities expected long-term returns are higher than other categories.

MORE ABOUT THIS RATING

This rating system is based on the average fluctuations of the prices of funds over the past 5 years - that is, by how much the value of their assets taken together has moved up and down. Historical data, used in calculating the synthetic risk indicator, may not be a reliable indication of the future risk profile of the Fund. For a more detailed explanation of risks, please refer to the "Risk Factors" sections of the Prospectus and the Fund Supplement.



Prescient